Weekly Report Report # 32

September 12, 2020

Norway House Cree Nation

Health Centre of Excellence



Project:

- CD3 – Professional Accommodations

Larry Cove



Project Name: Professional Accommodations		Project Number: CD3 – 19015B	
Safety Statistics			
Description	Previously Reported	This Period	Project to Date
Man Hours	38062	673	38735
Sub trades	1070	450	1520
FLHAs	5384	100	5484
First Aides	14	0	14
Incidents	10	0	10
Daily Covid-19	1760	116	1876
Screenings			
Quality/Engineering			
Items	Submitted	Resolved	Outstanding
RFIs	67	66	1
Shop Drawings	87	85	2
Green Globes	4	2	2

Outstanding Concerns:

- o RFIs
 - o RFI 051 Appliance Clearance July 15/20
- Shop Drawings
 - o SD 067 Mould Remediation Products August 22/20
 - o SD 070 Acoustic Ceiling September 10/20
- o Green Globes
 - o GG003 Foamed-in-Place Insulation August 28/20
 - o GG004 Water Based Primer September 09/20



Completed This Period	Comments or Concerns
Window Flashing and Build Out	
Roofing Shingles	
Commercial Wrap Install	
Install Blueskin Around Window	
Frames (exterior) and Openings	
Wing Wall Framing	
Insulate Around Elevator Roof	
and Shaft Walls in Attic Space	
Install Batt Insulation and	
Vapour Barrier on Exterior Walls	
in Suites	
Install Gypsum Board on Second	
Floor Suite Ceilings	
Pour Mechanical Concrete Pads	
Frame Main Entrance Canopy	
Installation of Distribution Panel	
Wiring in Electrical Room	
Electrical Rough ins on Main	
Floor	
Install Electrical Conduits to	
CSTE	
Mould Remediation in	
Crawlspace	
To Complete Next Period	To complete the following Period
Wing Wall Framing	
Soffit Framing	Soffit Framing
Batt Insulation and Vapour	Insulate Attic Space
Barrier Install on Main Floor	'
Gypsum Board Installation on	Gypsum Board Installation on Main Floor Suite and
Second Floor Suite and Corridor	Corridor Walls
Walls	
Commercial Wrap Installation	Install exterior insulation and siding
Window Flashing and Build Out	Electrical Rough-Ins
Manhanian Davida Inc	Mechanical Rough-Ins
Mechanical Rough-Ins	Weenamear Rough ins



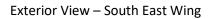


Exterior View – South West Wing



Exterior View – North West Wing








Exterior View – North East Wing





Above Window Flashing Install – South West Wing



Window Build Out – North West Wing



Commercial Wrap Install on Gable End – South East Wing



Blueskin Install Around Window Frame - North West Wing





Blueskin Applied Around Exterior Openings – Stairwell No. 2



Batt and Rigid Insulation Installation on Elevator Roof and Shaft Walls



Batt Insulation and Vapour Barrier Install On Second Floor Exterior Walls – South West Wing



Gypsum Board Install on Second Floor Suite Ceilings – North West Wing





Concrete Pour – Mechanical Pads



Mechanical Concrete Pads




Front Canopy Framing



Electrical Wiring Install at Distribution Panel in Electrical Room





Electrical Wiring Install on Elevator Shaft Wall



Electrical Lighting Box and Wiring Install In Ceiling of Front Canopy



Electrical Conduits Install to CSTE



Electrical Box and Wiring Install at Stair No. 1